

Visual Data Analysis: a Key Component of Digital Video Software Development

The TI Digital Video Software Development Kit (DVSDK) contains a variety of components to help you rapidly develop digital media software. One of the key components is the TMS320DM644x SoC Analyzer. The analyzer is a graphical interface tool that provides complete system visibility, enabling developers to easily identify bottlenecks. This tool is minimally invasive to the performance of the application and aids in analyzing and identifying problems by capturing and graphically displaying system interaction, load distribution, and other types of behavior.

As tasks run on the DSP and ARM cores of TMS320DM644x processors, the analyzer captures and displays the data on a single time line. This provides a complete system view of the application and eliminates the tedious process of manually collecting and comparing data on each core before optimization begins.

 Topic
 Page

 1.1 Data Collection
 2

 1.2 Visualizing Data
 3

 1.3 Analyzing Data
 4

 1.4 Supporting Features
 5



1.1 Data Collection

Data collection for use in the analyzer begins with the instrumentation of applications used to collect data. Once instrumented, BIOS Logs, Linux Trace, and Codec Engine Trace data are captured by the analyzer in real time from the running system. Data is then transported in run mode using TCP/IP without disrupting the system, and without the need for an IDE or J-TAG interface. After transport, data is decoded, analyzed, and correlated for visualization by the analyzer. This concept is illustrated in Figure 1-1.

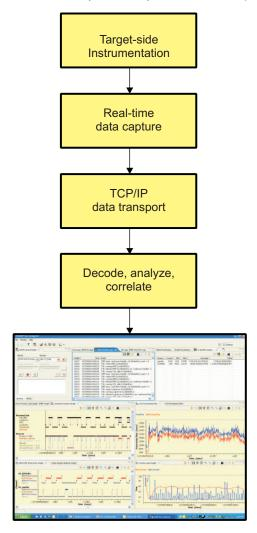


Figure 1-1. Data Collection



1.2 Visualizing Data

The analyzer interface provides the ability to visually analyze the collected data. Visualization features include:

- A control panel for selecting predefined actions and defining data collection sessions
- A log view of collected data
- Statistical view of collected data
- Graphical view of collected data
 - ARM↔DSP interaction
 - Processing time
 - System load
 - System execution state

Figure 1-2 shows the visualization features.

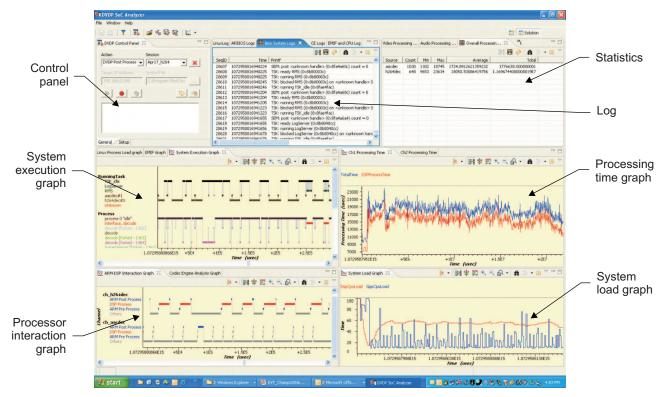


Figure 1-2. Data Visualization



1.3 Analyzing Data

Analysis can be performed by examining the visual representation of data. The following figures show examples of visualized data.

Visualization of the ARM interaction with the DSP (via the Codec Engine) can identify inconsistent or unforseen actions.

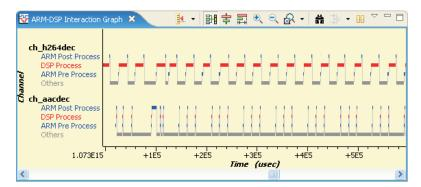


Figure 1-3. DSP ↔ARM Interaction

The amount of time taken to process codec requests can be used to identify latency and consistency issues to help maximize performance.

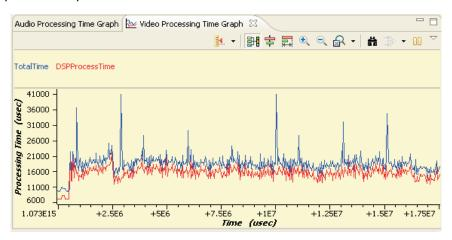


Figure 1-4. Application Processing Time



Overall CPU load as well as the individual load on the ARM and DSP can be visualized to perform load balancing and increase overall system performance.

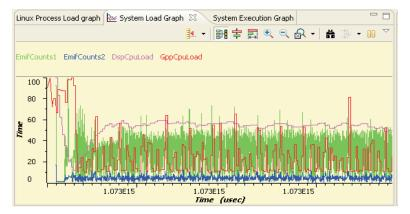


Figure 1-5. System Load

Visualizing tasks as they are being run simultaneously on the ARM and DSP can help diagnose problems during system execution.

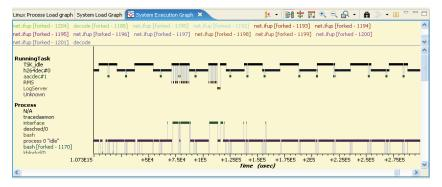


Figure 1-6. System Execution

1.4 Supporting Features

The analyzer has a variety of features to make data collection and analysis tasks simple. Features include:

- Using the mouse to select data points and view time stamps of data.
- Easily mark data points for reference while scrolling the time line.
- View and scroll the same time across all graphs simultaneously.
- Customize measurement and increment type of time and axis.
- Easily measure distance between data points.
- · Advanced filtering and find capabilities.
- · Zoom and toggle between views.
- Ability to export data.

IMPORTANT NOTICE

Texas Instruments Incorporated and its subsidiaries (TI) reserve the right to make corrections, modifications, enhancements, improvements, and other changes to its products and services at any time and to discontinue any product or service without notice. Customers should obtain the latest relevant information before placing orders and should verify that such information is current and complete. All products are sold subject to TI's terms and conditions of sale supplied at the time of order acknowledgment.

TI warrants performance of its hardware products to the specifications applicable at the time of sale in accordance with TI's standard warranty. Testing and other quality control techniques are used to the extent TI deems necessary to support this warranty. Except where mandated by government requirements, testing of all parameters of each product is not necessarily performed.

TI assumes no liability for applications assistance or customer product design. Customers are responsible for their products and applications using TI components. To minimize the risks associated with customer products and applications, customers should provide adequate design and operating safeguards.

TI does not warrant or represent that any license, either express or implied, is granted under any TI patent right, copyright, mask work right, or other TI intellectual property right relating to any combination, machine, or process in which TI products or services are used. Information published by TI regarding third-party products or services does not constitute a license from TI to use such products or services or a warranty or endorsement thereof. Use of such information may require a license from a third party under the patents or other intellectual property of the third party, or a license from TI under the patents or other intellectual property of TI.

Reproduction of information in TI data books or data sheets is permissible only if reproduction is without alteration and is accompanied by all associated warranties, conditions, limitations, and notices. Reproduction of this information with alteration is an unfair and deceptive business practice. TI is not responsible or liable for such altered documentation.

Resale of TI products or services with statements different from or beyond the parameters stated by TI for that product or service voids all express and any implied warranties for the associated TI product or service and is an unfair and deceptive business practice. TI is not responsible or liable for any such statements.

Following are URLs where you can obtain information on other Texas Instruments products and application solutions:

Products		Applications	
Amplifiers	amplifier.ti.com	Audio	www.ti.com/audio
Data Converters	dataconverter.ti.com	Automotive	www.ti.com/automotive
DSP	dsp.ti.com	Broadband	www.ti.com/broadband
Interface	interface.ti.com	Digital Control	www.ti.com/digitalcontrol
Logic	logic.ti.com	Military	www.ti.com/military
Power Mgmt	power.ti.com	Optical Networking	www.ti.com/opticalnetwork
Microcontrollers	microcontroller.ti.com	Security	www.ti.com/security
		Telephony	www.ti.com/telephony
		Video & Imaging	www.ti.com/video
		Wireless	www.ti.com/wireless

Mailing Address: Texas Instruments

Post Office Box 655303 Dallas, Texas 75265

Copyright © 2006, Texas Instruments Incorporated